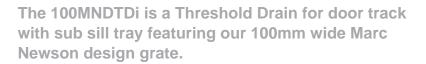




# 100MNDTDi

### Threshold with Sub-Sill



For sliding and Hinged doors.

Featuring a linear stainless steel grate with concealed channel section connecting sill and sub-sill for door tracks and thresholds.

Allows door sills to be drained while having internal and external floor surfaces with no step down.


Please be aware that depending on the installation environment, for a pool installation or close to a surf beach, you may need to have your stainless steel grates electropolished.

## **SPECIFICATIONS + DIMENSIONS**

**Channel Width** 110mm **Channel Depth** Adjustable Length(s) As Required

**Outlet Size** N/A

### STORMTECH COLOUR FINISHES



Electroplate finishes subject to natural variation with time and local environment. Factors such as pools/surf beaches may require electropolishing. Contact us for suitability.

#### PRODUCT APPLICATIONS

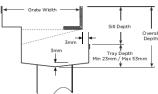
Aged / Health Care Drainage **Balcony Drainage** Commercial Drainage Courtyard / Patio Drainage Paved Area Drainage Multi-Residential Drainage

Special Needs Drainage Threshold Drainage Suspended Slab Drainage





Code 100MNDTDi Range Threshold **Grate Style MND** Category Made-to-Length Channel Material Stainless Steel Steel Grade 316



Grates longer than 1500mm supplied in sections. Tile Inserts longer than 1200mm supplied in sections. Channels over 3000mm supplied in sections with joiner. +/-2mm tolerance on







Visit **stormtech.com.au** for tools + inspiration.

Phone **1300 653 403**